

ZERO[®] Line Set Cover Kit

For Mini Split and Central Air Conditioners, Heat Pumps Systems 13 ft Length.

Model: ZLC1 One kit box includes below items:





39.3" x 2.25" x 3" Quantity 4



Extension Joir 3.3" x 2.6" x 3.5" Quantity 3





Ibow Bend 90 3.6" x 2.5" x 4.1"x 4.1" Quantity 1



End Cover 3.5" x 2.5" x 3" Quantity 1

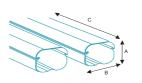


Flat Rend 90

3.5" x 2.5" x 5" x 5"

Quantity 1

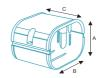
Quantity 1 set

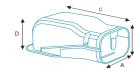




Straight Duct

Flexible Duct





Extension Joint

Wall Inlet Cover

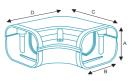
Product	Material	Product Size (mm)				
		А	В	С	D	Qty/suit(pc)
Straight Duct	PVC	58	80	1000		4
Flexible Duct	PE	56	77	500		1
Elbow Bend 90°	ABS	66	87	132.5	132.5	1
Flat Bend 90°	ABS	88.5	62	107	107	1
Extension Joint	PE	65	88	66		3
Wall Inlet Cover	ABS	85	64	180	78	1
End Cover	ABS	75	75	37	88	1
Hardware Kit & Cable Tie						1

FEATURES

- * Elegant and Durable PVC ine cover kit hides and covers up to 13 ft length of all exposed refrigerant tubing along the external wall of your home to give an attractive and professionally finished installation.
- * Long lasting off-white colored PVC plastic hides and protects the refrigerant ine set, drain hose, and the communication cable from weathe elements.
- * For those with multiple line sets, one kit will be needed for each, ensuring comprehensive coverage. Adding to its appeal, the cover can be painted to match your house color. Ideal for homeowners, this investment offers tailored protection for your system.
- They can easily be installed over pre-existing refrigerant lines. Can be painted
- 3" inch width X 2 1" inches depth X 13' ft long
- Durable and attractive off-white / light beige PVC plastic material for long lasting
- Right choice for 9000,12000,18000,24000,36000 Btu mini split systems. Verify your pipe insulation external diameter
- Suitable for up to 1 set 3/8 X 5/8 with 3/8 insulation thickness line set +3/4 condensate drain hose.

KEY SPECS					
Brand	ZERO				
Model Number	ZLC1				
Package	Carton box				
Package Dimension	1180*240*95mm				
20' Container Load	1000 sets				
40' Container Load	2500 sets				

all Inlet Cove 3.3" x 3.3" x 6.5" Quantity 1



Elbow Bend 90°





Flat Bend 90°



Hardware Kit & Cable Tie